COMMENTARY

Comparison of Japanese, American-Whites and African-**Americans - Pointers to Risk Factors to Underlying Distribution** of Tumours in the Colorectum

Malcolm A Moore¹, Tomotaka Sobue², Kiyonori Kuriki³, KazuoTajima³, Shinkan Tokudome⁴, Suminori Kono¹

Abstract

Relative incidence rates for colon and rectal cancer vary greatly between populations in the world. While Japanese have historically had low prevalence, immigration to the United States has now resulted in equal if not higher rates than in Caucasian- or African-Americans. Furthermore, recent data from some population-based registries in Japan itself are also pointing to particularly high susceptibility. Of particular interest is the fact that Japanese in both the home country and the US in fact have far higher rates for rectal cancer than the other two ethnic groups. An intriguing question is whether they might also demonstrate variation from Caucasian- and African-Americans in the raltive incidence rates for proximal and distal colon cancers, given the clear differences in risk factors like diabetes, physical exercise, smoking, alcohol consumption, meat and fish intake and calcium exposure which have been shown to operate in these two sites. A comprehensive epidemiological research exercise is here proposed to elucidate ethnic variation in colorectal cancer development, based on cross-cancer registry descriptive and case control approaches. It is envisaged that additional emphasis on screened populations should further provide important insights into causal factors and how primary and secondary prevention efforts can be optimized.

Key Words: Colon cancer - proximal - distal - rectal cancer - registry data - case-control - endoscopy screening

Asian Pacific J Cancer Prev, 6, 412-419.

Introduction

While colon and rectal cancer rates in Caucasian-American, African-American and to some extent, Japanese-American populations appear to be now decreasing, in Japan itself they continue to increase, albeit at remarkably different rates in different registries (see Figure 1). In fact Japanese in some registries, both in the US and in Japan itself, now demonstrate higher rates than either their White or Black counterparts. There is also considerable variation in the relative incidences of colon as opposed to rectal cancer, and a trend has been evident for the ratios of colon to rectal cancers to increase over the last 25 years (see Table 1), as already documented in Japan (Takada et al., 2002).

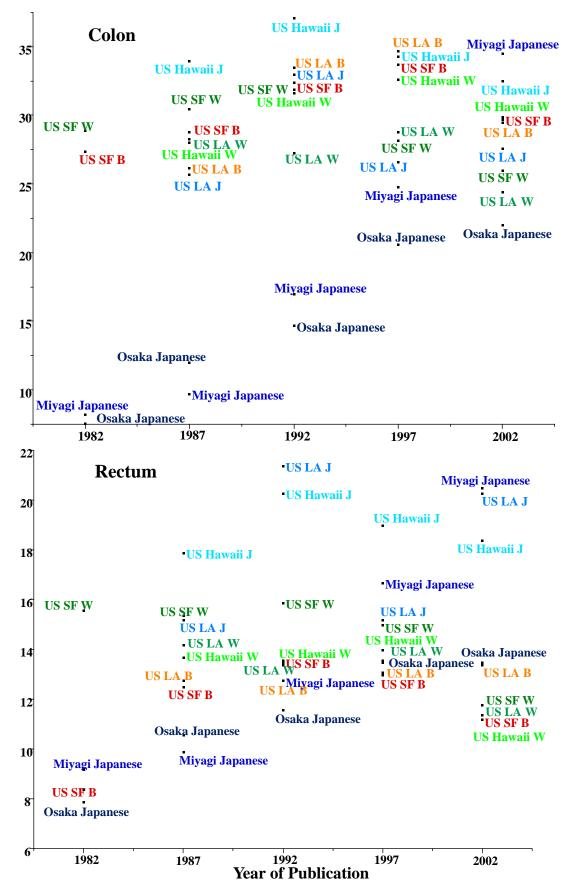
Risk Factors

There are clear differences in risk and beneficial factors for the two body sites (Table 2). Colon cancer appears more

closely associated than rectal cancer with environmental factors leading to obesity, and this association is more pronounced in men than in women (Nakaji et al., 2003). Rectal lesions, in contrast, appearmore linked to alcohol consumption and tobacco smoking (World Cancer Research Fund, 1997; Toyomura et al., 2004), although both alcohol consumption and smoking have been found to be clearly associated with colorectal cancer overall in men (Otani et al., 2003). In one study, age, gender, family history of colon or rectal cancer, height, body mass index, physical activity, folate, intake of beef, pork or lamb as a main dish, intake of processed meat and alcohol were all found to be significantly associated with colon cancer risk, while only age and sex were associated with rectal cancer (Wei et al., 2004)

Division is not only necessary for colon and rectal cancers, but also for subsites within the colon. For all age groups in the US, a proximal migration of colon tumors over time was identified by Mostafa and coworkers (2004), although this might partly be attributable to decrease in the

1 Center of Excellence Program, Department of Preventive Medicine, Kyushu University Graduate School of Medicine/APJCP Ediotrial Office, c/o National Cancer Institute, Thailand, 2 Statistics and Cancer Control Division, Research Center for Cancer Prevention and Screening, National Cancer Center, 3 Division of Epidemiology and Cancer Prevention, Aichi Cancer Center Research Institute 4 Department of Health Promotion and Preventive Medicine, Nagoya City University Graduate School of Medical Sciences \$ Correspondence to Malcolm Moore, malcolm812@yahoo.com



Text-Figure 1. Trends in Colon and Rectal Cancer Incidence Rates for Japanese, Blacks and Whites (Data from Cancer Incidence in Five Continents (Vols IV-VIII)

Table 1. Colon/Rectal Cancer Incidence Ratios for Selected Cancer Registries*

Asian Registry	1982	2002	Change	Western Registry	1982	2002	Change
China Hong Kong	1.3:1	1.6:1	++	Australia, NSW	1.7:1	1.6:1	-
China, Shanghai	0.7:1	1.3:1	+++	Colombia, Cali	1.3:1	1.6:1	++
Hawaii, Hawaiians	1.2:1	1.5:1	++	Slovakia	0.7:1	1.1:1	++
India, Bombay	0.8:1	1.2:1	++	Spain Zaragoza	1.1:1	1.4:1	++
Singapore, Chinese	1.0:1	1.3:1	++	Sweden	1.5:1	1.5:1	+/-
Singapore Indian	1.3:1	1.2:1	-	UK S Thames	1.3:1	1.5:1	+
Singapore, Malay	0.7:1	0.9:1	+	UK Scotland	1.6:1	1.7:1	+
Japan, Miyagi	0.9:1	1.7:1	++++	US SF White	1.9:1	2.2:1	++
Japan, Osaka	1.0:1	1.6:1	+++	US SF Black	3.3:1	2.7:1	

^{*}Values calculated from data in Cancer Incidences in Five Continents 1982 and 2002

incidence of distal cancers coupled with aging of the population (Rabeneck et al., 2003). Among non-Hispanic whites a decline in all sites and stages has been documented, but the decrease was most pronounced for rates of in situ and regional/distant tumors in the rectum and sigmoid (Cress et al., 2000). However, in African-Americans proximal cancer rates do appear to be increasing (Troisi et al., 1999). Asians and Pacific Islanders in the US, contrasting with their white and black counterparts, have approximately equal numbers of proximal and distal cancers (Wu et al., 2004). Division of the colorectum anatomically at the junction of the descending and sigmoid colon, and including the rectum above the anal canal with "distal" colorectal cancers demonstrated a predominance of African Americans among those at risk of proximal and a predominance of white males among those at risk of distal lesions (Nelson et al., 1997). In Canada, decreasing rates for colorectal cancer appear limited to tumours located in the distal colon and rectum; the incidence of cancers of the proximal colon has not changed over time (Gibbons et al., 2001). French results also confirm the existence of different trends in colorectal cancer incidence

Table 2. Possible Risk and Protective Factors for Cancer of the Proximal and Distal Colon and Rectum

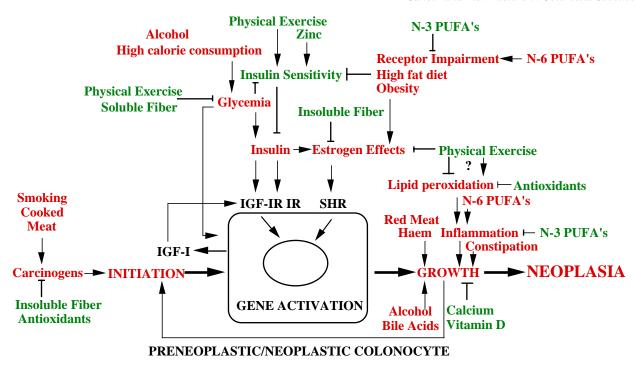
Factor	Proximal	Distal	Rectum
Risk			
Smoking	?	+	++
Alcohol	?	+	+
Western Diet	+	++	?
Asian Diet	+?		?
Red Meat	?	+	+
NIDDM	++	+	+
Constipation	+	++	?
Cholecystectomy	++	?	?
Protective			
Physical Activity	-	-	-?
Fibre Intake	-	-	?
Calcium	?		
Vitamin D	?		
Fish	- hitian +2/2 ma	-	-

^{+, ++} promotion -,-- inhibition +?/-? possible effect, ? unclear

between subsites and sexes (Mitry et al., 2002). In Korea changes in the colon-to-rectal ratio appear mainly be due to an increase in left-sided colon cancer (Kim et al., 2002). It remains to be determined which site is now predominating in different Japanese populations but an earlier study suggested that distal cancer might be most affected by the change in diet in Japan (Tajima et al., 1985)..

A summary of data regarding separation of the different sites within the colorectum for risk factors is also provided in Table 2 and possible modes of action are illustrated in Figure 2. Cigarette smoking may be significantly associated with an increased risk of adenomas, regardless of the location, but most pronouncedly for rectal lesions in one study (Toyomura et al., 2004). In another in China, increasing tertiles of smoking duration in ever smokers was also associated with increased rectal cancer risk (Ho et al., 2004). 'Irritable bowel' (soft or loose feces) might be associated with distal subsites of colorectal cancer, independently or combined with habitual smoking (Inoue et al., 1995). Regarding the impact of alcohol, an increased risk of colorectal cancer was found in current drinkers (Ho et al., 2004), and daily consumption of any type was associated with increased risks of cancer of the distal colon and the rectum but not the proximal colon (Sharpe et al., 2002). Similar findings have been documented for adenomas in Japan (Toyomura et al., 2004). However, in 8 cohort studies a positive alcohol association was evident for cancer of the proximal colon, distal colon and rectum (Cho et al., 2004).

Clearly there must be effects of nutrition and in Korea, a Western dietary pattern was found to be associated with colon cancer risk, especially in females with distal colon cancer, while a traditional diet appeared linked to proximal lesions (Kim et al., 2005). Similarly, Japanese-style foods may decrease the risk of distal colon cancer, but increase the likelihood of proximal tumour development (Inoue et al., 1995). A moderately positive association between higher western pattern scores and risk of colon or distal colon adenomas has also been documented (Wu et al., 2004). One important component of the Western diet is red meat intake and there is evidence that this is an important determinant of colon cancer risk (Kono, 2004; Norat et al., 2005). In one study, highest versus lowest tertile meat consumption appeared significantly linked with both colon and rectal



Influences of major risk and beneficial factors on preneoplastic and neoplastic cells. PUFAs, polyunsaturated fatty acids; IGF-IR, insulin like growth factor I receptor; IR, insulin receptor; SHR, steroid hormone receptor; NSAIDs, non-steroid anti-inflammatory drugs; — , enhancing stimulus; inhibitory effect.

Figure 2. Mechanisms Whereby Risk and Protective Factors Could Impact on Colon and Rectal Cancer Development

cancer, independent of the sex (Ye et al., 2003), but in another substantial increase was only apparent for distal colon cancer (Chao et al., 2005; Larsson et al., 2005). Increased risk may be related to the cooking temperature and close contact of the food to the heating source, higher risks being observed for heavily browned surfaces when meats were barbecued or iron-pan cooked (Navarro et al., 2004). Dietary haem iron that is present in red meat is associated with an increased risk of proximal colon cancer, especially among women who drink alcohol (Lee et al., 2004), and it has been argued that the association between consumption of red meat and the risk of colon cancer is mainly due to its haem content, and is largely independent of any included dietary fat (Sesink et al., 2000).

Given the conclusion of protective effects of fruit and vegetables in the World Cancer Research Fund publication of 1997, recent cohort data offering little support for associations between intakes and colorectal cancer risk are surprising, although legume fiber did appear to have benefit (Lin et al., 2005). One problem is the considerable confounding by other dietary and lifestyle factors (Michels et al., 2005). With high intake of nuts and seeds a significant inverse association was observed in subgroup analyses for colon cancer in women (Jenab et al., 2004). In an earlier survey of 13 colon and rectum case-control studies (Howe et al., 1992), twelve demonstrated an inverse association with fiber, similar for both left and right sides of the colon. An international comparison of starch consumption similarly revealed a strong inverse link with colorectal cancer incidence (Cassidy et al., 1986). The drop in consumption of fiber by Japanese in the post-war period has in fact been found to be followed after a time-lag by increase in colon cancer (Tsuji et al., 1996).

Another protective factor may be consumption of raw or cooked fish, primarily in the colon but also to some extent in the female rectum (Yang et al., 2003). This was recently extended to total omega-3 polyunsaturated fatty acids (Kojima et al., 2005). A focus on distal adenomas, however, did not provide support for the hypothesis that a higher intake of marine n-3 fatty acids or a higher n-3/n-6 ratio reduces the risk (Oh et al., 2005).

Although one major study did not generate evidence in favour of an association of calcium and vitamin D intake and colorectal cancer risk (Lin et al., 2005), 800 mg of calcium per day confered an approximately 25% reduction in another (Flood et al., 2005). High levels of calcium intake were found to reduce risk of rectal cancer in women but not men (Slattery et al., 2004). In the same study, similar reduction in rectal cancer risk among women was observed for vitamin D, low-fat dairy products and sunshine exposure. An inverse association for milk has also been documented, but limited to cancers of the distal colon and rectum (Cho et al., 2004a). Furthermore, benefit from higher 25hydroxyvitamin D 25(OH)D concentrations was observed for cancers of the distal colon and rectum, but not the proximal colon (Feskanich et al., 2004). Regarding mechanisms of action, reports of increased apoptosis (Miller et al., 2005) and reduced proliferation (Kallay et al., 2005) are of obvious relevance.

There have been a number of reports of increased risk

of proximal colonic cancer after cholecystectomy (Vernick et al., 1980; Alley and lee, 1983; Paul et al., 1993) and recently a decrease linked to a CYP7A1 polymorphism rendering less activity of the enzyme converting cholesterol to bile acids has provided compelling evidence (Hagiwara et al., 2005), in line with the proposed promoting role of bile acids and metabolic activity of colonic bacteria (Zuccato et al., 1993). Some data have been documented supporting the hypothesis that cholecystectomy may be a risk factor for right-sided colon cancer, but indicating that it may exert a protective influence against rectal cancer (Caprilli et al., 1989).

A great deal of interest has been concentrated on possible links between type II diabetes and associated obesity on the one hand and colorectal cancer on the other (see Moore et al., 1998 for review) and in Japan the time trends for the two diseases are in line with an important contribution (Kuriki et al., 2004). Waist circumference has been found to be a stronger predictor of colon cancer risk than BMI, central obesity being linked to an increased risk of cancer of both the proximal and distal colon (Moore et al., 2004). While NIDDM was associated with modestly increased risk of sigmoid colon adenomas in Japan (Kono et al., 1998), statistically significant elevation in relative risk was limited to the proximal colon in the US (Limburg et al., 2005). Of interest in this context is the finding that dietary zinc, protective against diabetes, is linked with a decreased risk in both proximal and distal colon sites (Lee et al., 2004). Diet with a high dietary glycemic load may increase the risk of colorectal cancer in women (Higginbotham et al., 2004) but this could not be confirmed for distal adenomas (Oh et al., 2004).

There may be a role for estrogen and reproductive factors like age at menarche, particularly in distal colon cancer (Yoo et al., 1999). An inverse association was detected between the number of full-term pregnancies and the risk of colon cancer in female subjects, as well as the age at menarche (Ghadirian et al., 1998). In this context, the possibility of protective effects of phytoestrogens, possibly due to competitive binding to estrogen receptors needs to be taken into account (Lechner et al., 2005).

There is considerable evidence in the literature that physical activity is associated with reduced risk of colon but not rectal cancer in both males and females (for review see Moore et al., 1998). The same conclusion was drawn from a major meta-analysis (Samad et al., 2005). However, a significant inverse association has been reported for moderate/heavy occupational activity in the distal colon and rectum but not in the proximal colon (Colbert et al., 2001). One possible mechanism whereby physical exercise might be protective is through effects on insulin actions (Moore et al., 1998a; 1998b). Another is on constipation, which has been shown to have a positive association with risk of colon cancer (Ghadirian et al., 1998), especially in the distal region in black women (Roberts et al., 2003). However, a metaanalysis (Sonnenberg and Muller, 1993), as well as a case control study focused on middle-aged adults (Jacobs and White, 1998), suggested the colon rather than the rectum to be the site of greatest impact of this factor.

Pointers for Future Research

Clearly there are a number of different factors which are active in different sites within the colorectum and presumably these reflect physiological variation. The major difference between the proximal and distal colon is that the former is far more active in absorbing water from the feces, while the latter has a greater role for storage before defecation through the rectum. Why should there be the observed variation in sub-site dependence of cancer development? Can we find plausible explanations as to the underlying mechanisms? One approach might be to take advantage in racial and geographical variation in incidence rates. For example the available data for colon and rectal cancers in Japan and the different racial groups in the US suggest that cancer registries are in a good position to clarify the situation regarding sub-site distributions of colorectal cancers in Japanese in Japan, Hawaii and the West Coast, as well as both Caucasian- and African-Americans. There is considerable variation between incidence rates among the racial groupings (see Figure 3), with striking separation on a racial basis, Japanese in the US continuing to group together with their counterparts in Japan itself. Elucidation of what might be the responsible factors is necessary for generation of effective programs for primary and secondary prevention and for this purpose cross-registry collaboration is essential. A number of concrete approaches can be envisaged marrying descriptive with analytical epidemiology.

1) Determination of Change in Sub-Site and Stage Distribution, as well as Age at Diagnosis and Size, of Colon and Rectal Cancers Over Time.

Access data from Japanese and American (Hawaii, California) Registries for the period 1976 to the present and make comparisons, taking into minor variation in diagnostic criteria.

2) Determination of the Sub-Site and Stage Distribution, as well as Age of Diagnosis and Size, of Lesions Detected by Colonoscopy Following a Positive ImmunoFOBT Test or Other Screening Result.

Access data from screening centers in Japan and where possible in the US to ascertain the influence of different screening modalities and diagnostic procedures.

3) Develop Consistent Food Frequency/Lifestyle Questionnaires for Use in Japan and the United States to **Determine Risk and Beneficial Factors.**

In order to allow full comparability of case-control studies between registries and countries, questionnaires need to be collated for consistency, as for example with the South-East Asia-Japan Project being conducted by Tokudome et al (2004).

4) Using Physician-Diagnosed or Screened Cases, Conduct Case-Control Studies of Risk Factors for Separate Colorectal **Subsites** as well ChemopreventionTrials, feo example with NSAIDs.

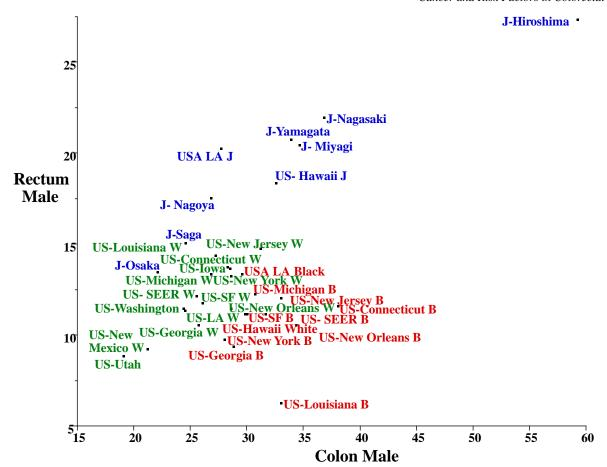


Figure 3. Colon-Rectal Cancer Ratios for Male Japanese, Blacks and Whites (Data from Parkin et al., 2002).

As collaborative efforts, comprehensive case-control studies focusing on colorectal physiology, diet, fecal characteristics, anthropomorphic parameters, diabetes, physical exercise, smoking and alcohol consumption as risk factor for separate subsites within the colon and rectum might be conducted in tandem by scientists in the US and Japan. On the Japanese side the HERPACC program of Aichi Cancer Center (Tajima, 2000) and the Fukuoka Colorectal Cancer Study (Kono et al., 2004) are concrete examples of research projects already underway which might be persuaded to

References

Alley PG, Lee SP (1983). The increased risk of proximal colonic cancer after cholecystectomy. *Dis Colon Rectum*, **26**, 522-4.

Caprilli R, Ciarniello P, De Petris G, et al (1989). Do colon and rectum exhibit an opposite cancer risk trend versus cholecystectomy? A case-double control study. *Ital J Surg Sci*, **19**, 29-35.

Cassidy A, Bingham SA, Cummings JH (1986). Starch intake and colorectal cancer risk: an international comparison. Br J Cancer, 69, 937-42.

Chao A, Thun MJ, Connell CJ, et al (2005). Meat consumption and risk of colorectal cancer. *JAMA*, **293**, 172-82.

Cho E, Smith-Warner SA, Ritz J, et al (2004). Alcohol intake and colorectal cancer: a pooled analysis of 8 cohort studies. *Ann Intern Med*, **140**, 603-13.

participate in collaborative exercises.

While organization of cross-registry and cross-country research presents ergonomic problems because of distant locations, these are no more unsurmountable that the difficulties involved in setting up major cohort-based projects. Benefits might include the ability to effectively focus on ethnic variation in gene polymorphisms which could be participating in genetic-environmental interactions. Elucidation of what determines risk is essential to provide the basis for mechanism-based cancer prevention international cooperation among scientists is a core tool for this purpose.

Cho E, Smith-Warner SA, Spiegelman D, et al (2004). Dairy foods, calcium, and colorectal cancer: a pooled analysis of 10 cohort studies. *J Natl Cancer Inst*, **96**, 1015-22.

Colbert LH, Hartman TJ, Malila N, et al (2001). Physical activity in relation to cancer of the colon and rectum in a cohort of male smokers. *Cancer Epidemiol Biomarkers Prev*, **10**, 265-8.

Cress RD, Morris CR, Wolfe BM (2000). Cancer of the colon and rectum in California: trends in incidence by race/ethnicity, stage, and subsite. *Prev Med*, **31**, 447-53.

Feskanich D, Ma J, Fuchs CS, et al (2004). Plasma vitamin D metabolites and risk of colorectal cancer in women. *Cancer Epidemiol Biomarkers Prev*, **13**, 1502-8.

Flood A, Peters U, Chatterjee N, et al (2005). Calcium from diet and supplements is associated with reduced risk of colorectal cancer in a prospective cohort of women. *Cancer Epidemiol Biomarkers Prev*, **14**, 126-32.

- Ghadirian P, Maisonneuve P, Perret C, Lacroix A, Boyle P (1998). Epidemiology of sociodemographic characteristics, lifestyle, medical history, and colon cancer: a case-control study among French Canadians in Montreal. Cancer Detect Prev, 22, 396-404.
- Gibbons L, Waters C, Mao Y, Ellison L (2001). Trends in colorectal cancer incidence and mortality. Health Rep. 12, 41-55.
- Hagiwara T, Kono S, Yin G, et al (2005). Genetic polymorphism in cytochrome P450 7A1 and risk of colorectal cancer: the Fukuoka Colorectal Cancer Study. Cancer Res, 65, 2979-82.
- Higginbotham S, Zhang ZF, Lee IM, et al (2004). Dietary glycemic load and risk of colorectal cancer in the Women's Health Study. J Natl Cancer Inst, 96, 229-33.
- Ho JW, Lam TH, Tse CW, et al (2004). Smoking, drinking and colorectal cancer in Hong Kong Chinese: a case-control study. Int J Cancer, 109, 587-97.
- Howe GR, Benito E, Castelleto R, et al (1992). Dietary intake of fiber and decreased risk of cancers of the colon and rectum: evidence from the combined analysis of 13 case-control studies. J Natl Cancer Inst, 84, 1887-96.
- Inoue M, Tajima K, Hirose K, et al (1995). Subsite-specific risk factors for colorectal cancer: a hospital-based case-control study in Japan. Cancer Causes Control, 6, 14-22.
- Jacobs EJ, White E (1998). Constipation, laxative use, and colon cancer among middle-aged adults. Epidemiology, 9, 385-91.
- Jenab M, Ferrari P, Slimani N, et al (2005). Association of nut and seed intake with colorectal cancer risk in the European Prospective Investigation into Cancer and Nutrition. Cancer Epidemiol Biomarkers Prev, 13, 1595-603.
- Kallay E, Bises G, Bajna E, et al (2005). Colon-specific regulation of vitamin D hydroxylases - a possible approach for tumor prevention. Carcinogenesis, 26, 1581-9.
- Kim DW, Bang YJ, Heo DS, Kim NK (2002). Colorectal cancer in Korea: characteristics and trends. *Tumori*, **88**, 262-5.
- Kim MK, Sasaki S, Otani T, Tsugane S (2005). Japan Public Health Center-based Prospective Study Group. Dietary patterns and subsequent colorectal cancer risk by subsite: a prospective cohort study. Int J Cancer, 115, 790-8.
- Kojima M, Wakai K, Tokudome S, et al (2005). JACC Study Group. Serum levels of polyunsaturated fatty acids and risk of colorectal cancer: a prospective study. Am J Epidemiol, 161,
- Kono S (2004). Secular trend of colon cancer incidence and mortality in relation to fat and meat intake in Japan. Eur J Cancer Prev, 13, 127-32.
- Kono S, Honjo S, Todoroki I, et al (1998). Glucose intolerance and adenomas of the sigmoid colon in Japanese men (Japan). Cancer Causes Control, 9, 441-6.
- Kono S, Toyomura, K, Yin G, Nagano J, Mizoue T (2004). A casecontrol study of colorectal cancer in relation to lifestyle factors and genetic polymorphimsms: design and conduct of the Fukuoka Colorectal Cancer study. Asian Pacific J Cancer Prev, **5**, 393-400.
- Kuriki K, Tokudome S, Tajima K (2004). Association between type II diabetes and colon cancer among Japanese with reference to changes in food intake. Asian Pac J Cancer Prev. 5, 28-35.
- Larsson SC, Rafter J, Holmberg L, Bergkvist L, Wolk A (2005). Red meat consumption and risk of cancers of the proximal colon, distal colon and rectum: the Swedish Mammography Cohort. Int J Cancer, 113, 829-34.
- Lechner D, Kallay E, Cross HS (2005). Phytoestrogens and colorectal cancer prevention. Vitam Horm, 70, 169-98.
- Lee DH, Anderson KE, Harnack LJ, Folsom AR, Jacobs DR Jr

- (2004). Heme iron, zinc, alcohol consumption, and colon cancer: Iowa Women's Health Study. J Natl Cancer Inst, 96,
- Limburg PJ, Anderson KE, Johnson TW, et al (2005). Diabetes mellitus and subsite-specific colorectal cancer risks in the Iowa Women's Health Study. Cancer Epidemiol Biomarkers Prev, **14**. 133-7.
- Lin J, Zhang SM, Cook NR, et al (2005). Intakes of calcium and vitamin D and risk of colorectal cancer in women. Am J Epidemiol, 161, 755-64.
- Lin J, Zhang SM, Cook NR, et al (2005). Dietary intakes of fruit, vegetables, and fiber, and risk of colorectal cancer in a prospective cohort of women (United States). Cancer Causes Control, 16, 225-33.
- Michels KB, Fuchs CS, Giovannucci E, et al (2005). Fiber intake and incidence of colorectal cancer among 76,947 women and 47,279 men. Cancer Epidemiol Biomarkers Prev, 14, 842-9.
- Miller EA, Keku TO, Satia JA, et al (2005). Calcium, vitamin D, and apoptosis in the rectal epithelium. Cancer Epidemiol Biomarkers Prev, 14, 525-8.
- Moore LL, Bradlee ML, Singer MR, et al (2004). BMI and waist circumference as predictors of lifetime colon cancer risk in Framingham Study adults. Int J Obes Relat Metab Disord, 28,
- Moore MA, Kunimoto T, Takasuka N, Park CB, Tsuda H (1999). Cross-country comparisons of colon and rectal cancer mortality suggest the existence of differences in risk factors in eastern and western Europe. Eur J Cancer Prev, 8, 67-71.
- Moore MA, Park CB, Tsuda H (1998). Soluble and insoluble fiber influences on cancer development. Crit Rev Hematol Oncol, **27**, 229-42.
- Moore MA, Park CB, Tsuda H (1998). Physical exercise: a pillar for cancer prevention? Eur J Cancer Prev, 7, 177-93.
- Moore MA. Park CB. Tsuda H (1998). Implications of the hyperinsulinemia-diabetes-cancer link for preventive efforts. Eur J Cancer Prev, 7, 89-107.
- Moore MA, Tsuda H (1998). Pathophysiological epidemiology an area demanding greater exploitation for international efforts at cancer control? Eur J Cancer Prev, 7, 349-50.
- Mostafa G, Matthews BD, Norton HJ, et al (2004). Influence of demographics on colorectal cancer. Am Surg, 70, 259-64.
- Nakaji S, Umeda T, Shimoyama T, et al (2003). Environmental factors affect colon carcinoma and rectal carcinoma in men and women differently. Int J Colorectal Dis, 18, 481-6.
- Navarro A, Munoz SE, Lantieri MJ, et al (2004). Meat cooking habits and risk of colorectal cancer in Cordoba, Argentina. Nutrition, 20, 873-7.
- Nelson RL, Dollear T, Freels S, Persky V (1997). The relation of age, race, and gender to the subsite location of colorectal carcinoma. Cancer, 80, 193-7.
- Norat T, Bingham S, Ferrari P, et al (2005). Meat, fish, and colorectal cancer risk: the European Prospective Investigation into cancer and nutrition. J Natl Cancer Inst, 97, 906-16.
- Oh K, Willett WC, Fuchs CS, Giovannucci EL (2004). Glycemic index, glycemic load, and carbohydrate intake in relation to risk of distal colorectal adenoma in women. Cancer Epidemiol Biomarkers Prev. 13, 1192-8.
- Oh K, Willett WC, Fuchs CS, Giovannucci E (2005). Dietary marine n-3 fatty acids in relation to risk of distal colorectal adenoma in women. Cancer Epidemiol Biomarkers Prev, 14, 835-41.
- Otani T, Iwasaki M, Yamamoto S, et al (2003). Alcohol consumption, smoking, and subsequent risk of colorectal cancer in middle-aged and elderly Japanese men and women: Japan

- Public Health Center-based prospective study. *Cancer Epidemiol Biomarkers Prev.*, **12**, 1492-500.
- Paul J, Gessner F, Wechsler JG, et al (1992). Increased incidence of gallstones and prior cholecystectomy in patients with large bowel cancer. *Am J Gastroenterol*, **87**, 1120-4.
- Parkin DM, Whelan SL, Ferlay J, Teppo L, Thomas DB (Eds) (2002). Cancer Incidence in Five Continents Vol. VIII. IARC Scientific Publications No 155, IARC, Lyon
- Peters U, Chatterjee N, McGlynn KA, et al (2004). Calcium intake and colorectal adenoma in a US colorectal cancer early detection program. *Am J Clin Nutr*, **80**, 1358-65.
- Rabeneck L, Davila JA, El-Serag HB (2003). Is there a true "shift" to the right colon in the incidence of colorectal cancer? *Am J Gastroenterol*, **98**, 1400-9.
- Roberts MC, Millikan RC, Galanko JA, Martin C, Sandler RS (2003). Constipation, laxative use, and colon cancer in a North Carolina population. *Am J Gastroenterol*, **98**, 857-64.
- Samad AK, Taylor RS, Marshall T, Chapman MA (2005). A metaanalysis of the association of physical activity with reduced risk of colorectal cancer. *Colorectal Dis*, **7**, 204-13.
- Sesink AL, Termont DS, Kleibeuker JH, Van Der Meer R (2000). Red meat and colon cancer: dietary haem, but not fat, has cytotoxic and hyperproliferative effects on rat colonic epithelium. *Carcinogenesis*, **21**, 1909-15.
- Sharpe CR, Siemiatycki J, Rachet B (2002). Effects of alcohol consumption on the risk of colorectal cancer among men by anatomical subsite (Canada). *Cancer Causes Control*, **13**, 483-91.
- Slattery ML, Neuhausen SL, Hoffman M, et al (2004). Dietary calcium, vitamin D, VDR genotypes and colorectal cancer. *Int J Cancer*, **111**, 750-6.
- Sonnenberg A, Muller AD (1993). Constipation and cathartics as risk factors of colorectal cancer: a meta-analysis. *Pharmacology*, 47 Suppl 1, 224-33.
- Tajima K, Hirose K, Inoue M, et al (2000). A model of practical cancer prevention for out-patients visiting a hospital: the Hospital-based Epidemiologic Research Program at Aichi Cancer Center (HERPACC). Asian Pac J Cancer Prev, 1, 35-47.
- Tajima K, Hirose K, Nakagawa N, Kuroishi T, Tominaga S (1985). Urban-rural difference in the trend of colo-rectal cancer mortality with special reference to the subsites of colon cancer in Japan. *Jpn J Cancer Res*, 76, 717-28.
- Takada H, Ohsawa T, Iwamoto S, et al (2002). Changing site distribution of colorectal cancer in Japan. *Dis Colon Rectum*, 45, 1249-54.
- Tokudome S, Kuriki K, Suzuki S, et al (2004). Helicobacter pylori infection and gastric cancer: facing the enigmas. *Int J Cancer*, **112**, 166-7.
- Toyomura K, Yamaguchi K, Kawamoto H, et al (2004). Relation of cigarette smoking and alcohol use to colorectal adenomas by subsite: the self-defense forces health study. *Cancer Sci*, **95**, 72-6.
- Troisi RJ, Freedman AN, Devesa SS (1999). Incidence of colorectal carcinoma in the U.S.: an update of trends by gender, race, age, subsite, and stage, 1975-1994. *Cancer*, **85**, 1670-6.
- Tsuji K, Harashima E, Nakagawa Y, et al (1996). Time-lag effect of dietary fiber and fat intake ratio on Japanese colon cancer mortality. *Bio & Environ Sci*, **9**, 223-8.
- Vernick LJ, Kuller LH, Lohsoonthorn P, Rycheck RR, Redmond CK (1980). Relationship between cholecystectomy and ascending colon cancer. *Cancer*, **45**, 392-5.
- Wei EK, Giovannucci E, Wu K, et al (2004). Comparison of risk

- factors for colon and rectal cancer. *Int J Cancer*, **108**, 433-42.
- World Cancer Research Fund/American Institute for Cancer Research (1997). Food, Nutrition and the Prevention of Cancer.
- Wu K, Hu FB, Fuchs C, et al (2004). Dietary patterns and risk of colon cancer and adenoma in a cohort of men (United States). *Cancer Causes Control*, **15**, 853-62.
- Wu X, Chen VW, Martin J, et al (2004). Comparative Analysis of Incidence Rates Subcommittee, Data Evaluation and Publication Committee, North American Association of Central Cancer Registries. Subsite-specific colorectal cancer incidence rates and stage distributions among Asians and Pacific Islanders in the United States, 1995 to 1999. Cancer Epidemiol Biomarkers Prev, 13, 1215-22.
- Yang CX, Takezaki T, Hirose K, et al (2003). Fish consumption and colorectal cancer: a case-reference study in Japan. Eur J Cancer Prev, 12, 109-15.
- Yeh CC, Hsieh LL, Tang R, Chang-Chieh CR, Sung FC (2003). Risk factors for colorectal cancer in Taiwan: a hospital-based case-control study. *J Formos Med Assoc*, 102, 305-12.
- Yoo KY, Tajima K, Inoue M, et al (1999). Reproductive factors related to the risk of colorectal cancer by subsite: a case-control analysis. Br J Cancer, 79, 1901-6.
- Zuccato E, Venturi M, Di Leo G, et al (1993). Role of bile acids and metabolic activity of colonic bacteria in increased risk of colon cancer after cholecystectomy. *Dig Dis Sci*, **38**, 514-9.